


Parent's Guide

Glowing Lullabies Elephant™



INTRODUCTION

Thank you for purchasing the VTech® Glowing Lullabies ElephantTM. This plush toy elephant features a soft, glowing tummy with color-changing lights and will help soothe your baby when it's time for sleep. Press its tummy to hear soothing lullabies, loving phrases and relaxing sounds. It also calms little ones with approximately 15 minutes of familiar melodies and is hand washable.



INCLUDED IN THIS PACKAGE

- One Glowing Lullabies Elephant™
- · One parent's guide

WARNING: All packing materials such as tape, plastic sheets,

packaging locks, removable tags, cable ties and packaging screws are not part of this toy, and should be discarded for your child's safety.

NOTE: Please keep this parent's guide as it contains

important information.

ATTENTION: Pour la sécurité de votre enfant, débarrassez-

vous de tous les produits d'emballage tels que rubans adhésifs, feuilles de plastique, attaches, étiquettes et vis d'emballage. Ils ne font pas partie

du jouet.

NOTE: Il est conseillé de conserver ce guide des parents

car il comporte des informations importantes.

GETTING STARTED

BATTERY INSTALLATION

- Make sure the unit is turned OFF.
- Locate the battery cover on the electronic module inside the elephant. Use a screwdriver to loosen the screw.
- Install 2 new AAA (AM-4/LR03)
 batteries following the diagram inside
 the battery box. (The use of new
 alkaline batteries is recommended for
 maximum performance.)



4. Replace the battery cover and tighten the screw to secure.

BATTERY NOTICE

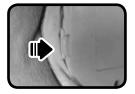
- Use new alkaline batteries for maximum performance.
- Use only batteries of the same or equivalent type as recommended.
- Do not mix different types of batteries: alkaline, standard (carbon-zinc) or rechargeable, or new and used batteries.
- · Do not use damaged batteries.
- Insert batteries with the correct polarity.
- Do not short-circuit the battery terminals.
- Remove exhausted batteries from the toy.
- Remove batteries during long periods of non-use.
- · Do not dispose of batteries in fire.
- Do not charge non-rechargeable batteries.
 - Remove rechargeable batteries from the toy before charging (if removable).
- Rechargeable batteries are only to be charged under adult supervision.

ASSEMBLY INSTRUCTIONS

With the **Glowing Lullabies Elephant**[™], safety comes first. To ensure your child's safety, adult assembly is required.

Electronic Module

 To remove the electronic module, open the hook and loop closure on the back of the elephant. Press the button on the left side of the electronic module to detach and remove it.



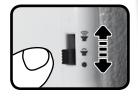
To reinsert the electronic module, press
the same button you used to remove
the electronic module and click it onto
the tab inside the back of the elephant.
When the electronic module is inserted
correctly, you will hear a clicking sound.
Seal the hook and loop closure.



PRODUCT FEATURES

1. On/Off/Volume Control Switch

To turn the elephant **ON**, slide the **On/Off/Volume Control Switch** to the **Low Volume** (■))) or **High Volume** (■))) position. You will hear a phrase, giggle sound and song. To turn the elephant **OFF**, slide the **On/Off/Volume Control Switch** to the **OFF** (●) position.



2. Automatic Shut Off

To preserve battery life, the **Glowing Lullabies Elephant**™ will automatically power down shortly after the responses have finished. The elephant can be turned on again by pressing the **Light-Up Button**.

Note: If the unit repeatedly shuts down, or the light flickers then fades out, we recommend changing the batteries.

ACTIVITIES

1. Light-Up Button

Press the **Light-Up Button** to hear soothing phrases, songs, nature sounds and soft melodies. You will hear approximately 15 minutes of music play after each press of the button. The light will fade in and out and change colors with the sounds. Press and hold the **Light-Up Button** for approximately three seconds to stop the current response.



SONG LYRICS

SONG 1

Close your eyes, now and rest, May these hours be blessed. Till the sky's bright with dawn, When you wake with a yawn.

SONG 2

Over in the jungle, Under the moon's glow. The stars, they shine so beautifully, So off to sleep we go.

MELODY LIST

- 1. Alouette
- 2. Beautiful Dreamer
- 3. Jesu, Joy of Man's Desiring Johann Sebastian Bach
- 4. All Through the Night
- 5. Hush, Little Baby

- 6. Morning Edvard Grieg
- 7. London Bridge
- 8. Danny Boy
- 9. Cockles and Mussels
- 10. Rock-a-bye Baby
- 11. Bicycle Built for Two
- 12. Cradle Song Wolfgang Amadeus Mozart
- 13. The Nutcracker Pyotr Ilyich Tchaikovsky
- 14. Eine kleine Nachtmusik Wolfgang Amadeus Mozart
- 15. The Four Seasons (Spring) Antonio Vivaldi
- 16. Diddle, Diddle, Dumpling
- 17. Pussy Cat, Pussy Cat
- 18. Yankee Doodle
- 19. Sweet and Low Joseph Barnby
- 20. There's Music in the Air George Frederick Root
- 21. Cradle Song Carl Maria von Weber
- 22. Home, Sweet Home Henry Bishop and John Howard Payne
- 23. Polly Put the Kettle On
- 24. Down by the Riverside
- 25. A Paper of Pins
- 26. Lavender's Blue
- 27. Aiken Drum
- 28. Canon in D Johann Pachelbel
- 29. Berceuse Chopin
- 30. Toyland

CARE & MAINTENANCE

- 1. Keep the unit clean by wiping it with a slightly damp cloth.
- Keep the unit out of direct sunlight and away from any direct heat sources.
- Remove the batteries when the unit is not in use for an extended period of time.
- Do not drop the unit on a hard surface and do not expose the unit to excess moisture.

TROUBLESHOOTING

If for some reason the program/activity stops working, please follow these steps:

- 1. Turn the unit OFF.
- 2. Interrupt the power supply by removing the batteries.
- 3. Let the unit stand for a few minutes, then replace the batteries.
- 4. Turn the unit back **ON**. The unit will now be ready to play again.
- 5. If the unit still does not work, replace with an entire set of new batteries. If the problem persists, please call our Consumer Services Department at 1-800-521-2010 in the U.S. or 1-877-352-8697 in Canada, or by going to our website at vtechkids.com and filling out our Contact Us form located under the Customer Support link. A service representative will be happy to help you.

IMPORTANT NOTE:

Creating and developing VTech® products is accompanied by a responsibility that we at VTech® take very seriously. We make every effort to ensure the accuracy of the information, which forms the value of our products. However, errors sometimes can occur. It is important for you to know that we stand behind our products and encourage you to call our Consumer Services Department at 1-800-521-2010 in the U.S. or 1-877-352-8697 in Canada, or by going to our website at vtechkids.com and filling out our Contact Us form located under the Customer Support link with any problems and/or suggestions that you might have. A service representative will be happy to help you.

Note:

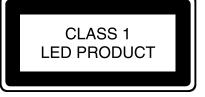
This equipment has been tested and found to comply with the limits for a Class B digital device, pursuant to Part 15 of the FCC Rules. These limits are designed to provide reasonable protection against harmful interference in a residential installation. This equipment generates, uses and can radiate radio frequency energy and, if not installed and used in

accordance with the instructions, may cause harmful interference to radio communications. However, there is no guarantee that interference will not occur in a particular installation. If this equipment does cause harmful interference to radio or television reception, which can be determined by turning the equipment off and on, the user is encouraged to try to correct the interference by one or more of the following measures:

- Reorient or relocate the receiving antenna.
- Increase the separation between the equipment and receiver.
- Connect the equipment into an outlet on a circuit different from that to which the receiver is connected.
- Consult the dealer or an experienced radio/TV technician for help.

THIS DEVICE COMPLIES WITH PART 15 OF THE FCC RULES. OPERATION IS SUBJECT TO THE FOLLOWING TWO CONDITIONS: (1) THIS DEVICE MAY NOT CAUSE HARMFUL INTERFERENCE, AND (2) THIS DEVICE MUST ACCEPT ANY INTERFERENCE RECEIVED, INCLUDING INTERFERENCE THAT MAY CAUSE UNDESIRED OPERATION. CAN ICES-3 (B)/NMB-3(B)

Caution: Changes or modifications not expressly approved by the party responsible for compliance could void the user's authority to operate the equipment.



Visit our website for more information about our products, downloads, resources and more.

vtechkids.com

Read our complete warranty policy online at vtechkids.com/warranty

